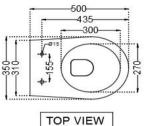
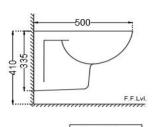
esscobathware.com

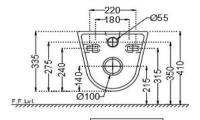
Document No. SNW/ECS/24/955SPP











| VIEW | SIDE |
|------|------|
| | 0.00 |

| VIEW | BACK VIEW | |
|------|-----------|--|
| | | |

| General Information | | | |
|--------------------------------|---|--|--|
| Product Code | ECS-WHT-955SPP | | |
| Brand | Essco | | |
| Colour | White | | |
| Туре | Wall Hung WC | | |
| Material | Ceramic-Vitreous China (VC) | | |
| Product Specification | | | |
| Product Dimension | 350x500x335 mm | | |
| Bowl Opening (Inner Dimension) | 270x300 mm | | |
| Product Net Weight | 15.0 Kg | | |
| Product Gross Weight | 16.8 kg | | |
| Packaging Dimension | 400x385x515 mm | | |
| Outlet | Horizontal | | |
| Inlet Hole And Outlet Hole | Internal diameter of inlet hole dia. Ø 55 ± 3 mm | | |
| Dimension | External diameter of outlet hole dia. Ø 100 ± 5 mm | | |
| Product Features | Complete Trap Glaze Complete Trap Wash PP Soft Close Seat Cover Dual Flushing - 3/6 LPF Anti Bacterial Glaze on Ceramic Material - Vitreous China (VC) Product With Complete Genuine Fixing Accessories | | |
| ACCESSORIES INCLUDED | | | |
| Seat cover | ECS-WHT-101S | | |
| Inlet Outlet Gaskit | ZPS-WHT-GK01 | | |
| ACCESSORIES RECOMMENDATION | | | |
| Rag bolt | ZPS-SNS-RB01 & ZPS-MST-RB07 | | |
| Concealed cistern | JCS-WHT-2400S, 2400P, 2400, 2400WS, 2400WP, 2400FS, 2400FP, 2431P, 2431FP, 2431, 2431S, 2431FS | | |
| CARE AND CLEANING GUIDELINES | | | |

- ¬ Vitreous china sanitary ware products are fragile in nature and need to be handled with care (to avoid personal injury) at all times during its storage, handling, installation and use thereafter.
- ¬ The product is heavy and it is recommended that two persons hold it while it is being fixed.
- Garefully inspect the new product for damage before installation.
- ¬ Risk of external leakage. Do not lift or rock the bowl after placement.
- Always test your cleaning solution on an inconspicuous area on the product before applying it to the entire surface.
- Do not allow cleaners to sit or soak on the product.
- use a soft, dampened sponge or cloth to clean. Never use abrasive material like a bristle brush or scouring pad
- $\ensuremath{^{\mbox{\tiny $\mbox{\tiny }\mbox{\tiny }\mbox$
- ¬ Clean Chrome, stainless steel surfaces once a week. Do not use cleaners containing chloride on chrome, stainless steel. If used, rinse the surface immediately to prevent corrosion.
- \neg Wherever chrome plating is used on the products, use only warm water to clean and then dry with a soft cloth.

QUALITY MANAGEMENT SYSTEM - ISO 9001





DISCLAIMER: Our every effort has been made to ensure factual accuracy, the information presented subject to changes due to requirements in different sites, markets and/or countries. All dimensions are in mm (Tolerance ± 5 MM). Jaquar reserves the right to make the necessary amendments at any time without prior notice. # For Installation Refer Actual Product